
TimberForm Antigo

"For Signature Projects"

















TimberForm Antigo	Model	Length	Width	Height	Seat Height	Mounting
Bench with Armrests	2120-3	3' 0" [915mm]	2' 3" [685mm]	2' 7" [785mm]	1' 4" [405mm]	Surface*
	2120-6	6' 0" [1830mm]	2' 3" [685mm]	2' 7" [785mm]	1' 4" [405mm]	Surface*
	2120-8	8' 0" [2440mm]	2' 3" [685mm]	2' 7" [785mm]	1' 4" [405mm]	Surface*
	2120-10	9' 11" [3025mm]	2' 3" [685mm]	2' 7" [785mm]	1' 4" [405mm]	Surface*
	2120-12	11' 11" [3630mm]	2' 3" [685mm]	2' 7" [785mm]	1' 4" [405mm]	Surface*
	2120-14 ²	13' 11" [4240mm]	2' 3" [685mm]	2' 7" [785mm]	1' 4" [405mm]	Surface*
	2120-16 ²	15' 11" [4850mm]	2' 3" [685mm]	2' 7" [785mm]	1' 4" [405mm]	Surface*

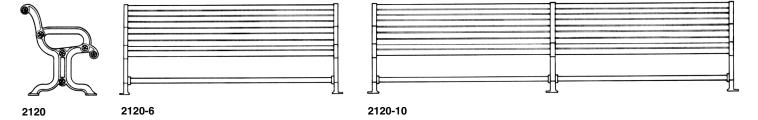
Options:

Material: Frames of black powder-coated cast iron with kiln-dried 6/4 patterned Alaska yellow cedar wood slats. Frame color and Marine Teak or Purpleheart wood slats. Can be special ordered with customer's name

and/or logo cast in bench ends.

Suggestions: Notes: Specify matching litter container 2125 or 2126 and ash receptacle 2127. Matching planters are available.

- * For permanent or movable applications only (anchoring bolts by others).
- ¹ Includes one intermediate frame without armrest.
- ² Includes two intermediate frames without armrest.



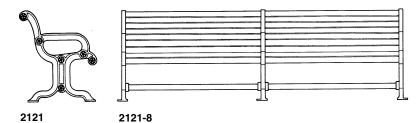
TimberForm Antigo	Model	Length	Width	Height	Seat Height	Mounting
Bench with Intermediate	2121-7	6' 11 " [2110mm]	2' 3" [685mm]	2' 7" [785mm]	1' 4" [405mm]	Surface*
Armrest(s)	2121-8	7' 11" [2415mm]	2' 3" [685mm]	2' 7" [785mm]	1' 4" [405mm]	Surface*
	2121-10	9' 11" [3025mm]	2' 3" [685mm]	2' 7" [785mm]	1' 4" [405mm]	Surface*
	2121-12	11' 11" [3630mm]	2' 3" [685mm]	2' 7" [785mm]	1' 4" [405mm]	Surface*
	2121-14 ²	13' 11" [4240mm]	2' 3" [685mm]	2' 7" [785mm]	1' 4" [405mm]	Surface*
	2121-16 ²	15' 11" [4850mm]	2' 3" [685mm]	2' 7" [785mm]	1' 4" [405mm]	Surface*

Material: Options: Frames of black powder-coated cast iron with kiln-dried 6/4 patterned Alaska yellow cedar wood slats. Frame color and Marine Teak or Purpleheart wood slats. Can be special ordered with customer's name and/or logo cast in bench ends.

Suggestions: Notes:

Specify matching litter container 2125 or 2126 and ash receptacle 2127. Matching planters are available.

- * For permanent or movable applications only (anchoring bolts by others).
- Includes one intermediate frame with armrest.
- ² Includes two intermediate frames with armrest.



For complementary TimberForm planters and drinking fountains please see pages 12 through 14, and 24.

Ten CASPAX-7™Standard Powder-Coating Colors

Choose from these standard hues or from a wide spectrum of nearly 200 special designer colors.





















Regal Blue

Evergreen

Chrome Yellow

Ocean Teal

Buraundv

Black









TimberForm Antigo	Model	Length	Width	Height	Seat Height	Mounting
Seat	2122-4	4' 0" [1220mm]	2' 1" [635mm]	1' 5" [430mm]	1' 4" [405mm]	Surface*
	2122-6	6' 0" [1830mm]	2' 1" [635mm]	1' 5" [430mm]	1' 4" [405mm]	Surface*
	2122-8	8' 0" [2440mm]	2' 1" [635mm]	1' 5" [430mm]	1' 4" [405mm]	Surface*
	2122-10	9' 11" [3025mm]	2' 1" [635mm]	1' 5" [430mm]	1' 4" [405mm]	Surface*
	2122-12	11' 11" [3630mm]	2' 1" [635mm]	1' 5" [430mm]	1' 4" [405mm]	Surface*
	2122-14 ²	13' 11" [4240mm]	2' 1" [635mm]	1' 5" [430mm]	1' 4" [405mm]	Surface*
	2122-16 ²	15' 11" [4850mm]	2' 1" [635mm]	1' 5" [430mm]	1' 4" [405mm]	Surface*

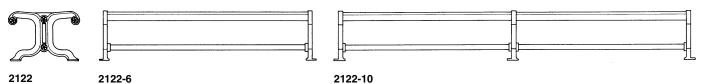
Material: Options: and/or logo cast in seat ends.

Frames of black powder-coated cast iron with kiln-dried 6/4 patterned Alaska yellow cedar wood slats. Frame color and Marine Teak or Purpleheart wood slats. Can be special ordered with customer's name

Suggestions: Notes:

Specify matching litter container 2125 or 2126 and ash receptacle 2127. Matching planters are available.

- * For permanent or movable applications only (anchoring bolts by others).
- ¹ Includes one intermediate frame.
- ² Includes two intermediate frames.



TimberForm Spartan	Model	Length	Width	Height	Seat Height	Mounting
Bench	2001-6	5' 10" [1780mm]	1' 8" [510mm]	2' 5" [735mm]	1' 4" [405mm]	Surface*
	2001-8	7' 10" [2390mm]	1' 8" [510mm]	2' 5" [735mm]	1' 4" [405mm]	Surface*

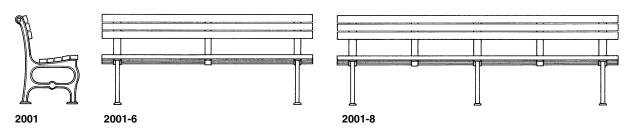
Material:
Options:
Suggestions:
litter container
Notes:

Frames of black powder-coated cast iron with kiln-dried 6/4 patterned Alaska yellow cedar wood slats. Frame color and Marine Teak or Purpleheart wood slats.

Specify matching litter container 2107 and ash receptacle 2108 (see page 19). Also see complementary 2136 and ash receptacle 2137 (see page 65). Matching planters are available.

* For permanent applications only (anchoring bolts by others).

¹ Includes one intermediate frame.



TimberForm® Restoration® & Antigo®



TimberForm Restoration & Antigo	Model	Length	Width	Height	Mouthguard Height(s)	Mounting
Drinking Fountain	2010-01	1' 0" [305mm]	1' 0" [305mm]	3' 4" [1015mm]	3' 3" [990mm]	Surface*
Drinking Fountain with Pet Bowl	2010-03	1' 8" [510mm]	1' 0" [305mm]	3' 4" [1015mm]	3' 3" [990mm]	Surface*
Accessible Drinking Fountain	2010-06	2' 6" [760mm]	1' 0" [305mm]	3' 4" [1015mm]	3' 0" [915mm] & 3' 3" [990mm]	Surface*
Accessible Drinking Fountain	2010-08	2' 6" [760mm]	1' 8" [510mm]	3' 4" [1015mm]	3' 0" [915mm] & 3' 3" [990mm]	Surface*
with Pet Bowl						

Material: Drinking fountain and base of powder-coated steel.

Bowl, bubbler and mouthguard of polished brass. Push-button activator of stainless steel.

Options: Powder-coating color.

Notes: *Permanently mounted only (water supply by others).



TimberForm Antigo & Spa	artan Style	Model	Length	Width	Height	Mounting
Litter Container	Open Top	2126-OT	1' 10" [560mm]	1' 10" [560mm]	2' 6" [760mm]	Surface*
	Flat Top	2126-FT	1' 10" [560mm]	1' 10" [560mm]	2' 7" [785mm]	Surface*
	Dome Top	2126-DT	1' 10" [560mm]	1' 10" [560mm]	3' 1" [940mm]	Surface*
	Ash/Dome Top	2126-AT	1' 10" [560mm]	1' 10" [560mm]	3' 0" [915mm]	Surface*
	Hamper Top	2126-HT	1' 10" [560mm]	1' 10" [560mm]	3' 2" [965mm]	Surface*

Options: Notes:

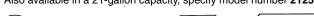
Frame of black powder-coated steel with kiln-dried 6/4 patterned Alaska yellow cedar wood surround.

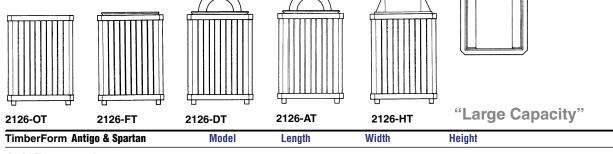
Frame and top color and Marine Teak or Purpleheart wood surround.

Includes 36-gallon plastic liner. Top matches frame unless otherwise specified except the Hamper Top which is brushed stainless steel. Key-locking tops are standard on -FT, -DT and -AT models.

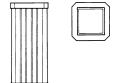
* For permanent or movable applications only (anchoring bolts by others).

Also available in a 21-gallon capacity, specify model number 2125.





TimberForm Antigo & Spartan	Model	Length	Width	Height	Mounting
Ash Receptacle	2127	1' 1" [330mm]	1' 1" [330mm]	2' 6" [760mm]	Surface*



Frame of black powder-coated steel with kiln-dried 6/4 patterned Alaska yellow cedar wood surround.

Frame and ash tray color and Marine Teak or Purpleheart wood surround.

Includes black powder-coated steel ash tray.

* For permanent applications only (anchoring bolts by others).

Ten CASPAX-7™Standard Powder-Coating Colors



2127















Choose from these standard hues or from a





Regal Blue Evergreen

Red Brown

Chrome Yellow

Ocean Teal

Burgundy Coffee Tan

Black